

Commercialization of Perovskite PV - Current Status and Future Challenges

Joshua S. Stein PhD., Sandia National Laboratories September 20, 2022 RE+ Tech, Anaheim, CA

https://pvpact.sandia.gov















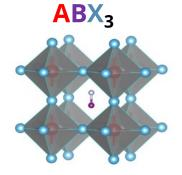


Acknowledgements and Funding

- This material is based upon work supported by the U.S. Department of Energy's Office of Energy Efficiency and Renewable Energy (EERE) under the Solar Energy Technologies Office Award Number 38050.
- The views expressed herein do not necessarily represent the views of the U.S. Department of Energy or the United States Government.
- Coauthors/coresearchers include:
 - Laura Schelhas², Bruce King¹, Wanyi Nie³, Ralph Romero⁴, Jim Crimmins⁵, Cara Libby⁶, Angelique Montgomery¹, Charles Robinson¹, Christa Torrence¹, Marios Theristis¹, Joseph Berry², Timothy J Silverman², Michael Owen-Bellini², Ingrid Repins², Dana Sulas-Kern², Michael G. Deceglie², Robert White², Kirsten Perry², Paul Ndione², Nikos Kopidakis², Jack Schall², Rob Foree⁴, Daniel Zirzow⁵, James Richards⁵, Colin Sillerud⁵, Wayne Li⁶
 - ¹Sandia National Laboratories, United States
 - ²National Renewable Energy Laboratory, United States
 - ³Los Alamos National Laboratory, United States
 - ⁴Black & Veatch, United States,
 - ⁵CFV Labs, United States,
 - ⁶Electric Power Research Institute, United States

What are Perovskite Photovoltaics?

- "Perovskite" refers to a crystal structure.
- Metal Halide Perovskite PV has a range of chemical compositions: • PCE has risen fast



A= Pb, Sn, Ge, Bi, Sb, ... X=halides (Cl, Br, I) **B= Organics or metal (Cs)**

To make things even more complex, alloys are possible.

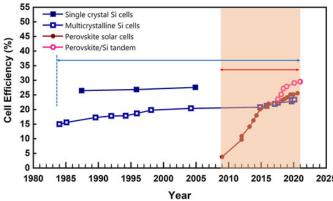
History

- First perovskite PV cell made in 2009
 - <3% PCE (power conversion efficiency)
- - >= 25.6% today at the cell level (limit - 33%)
 - It took 40 years to achieve this PCE for c-Si.
- Promise of low cost manufacturing
 - Low temperature
 - Solution processing
 - High speed manufacturing
- Defect tolerance is high compared with c-Si.
- New result from NREL led team (Jiang et al. 2022):
 - Perovskite solar cell with PCE>25%
 - Reactive surface engineering breakthrough – electric field helps to stabilize and boost efficiency.
 - Retained 87% of initial PCE after over 2,400 h (1000 W/m² and 55°C in air (encapsulated))





Photo NREL



Zhang et al., 2022













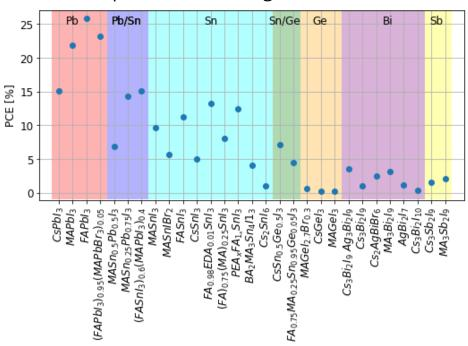




Compositional Diversity

- Unlike many existing commercial PV technologies, perovskite PV composition can be quite varied.
 - This leads to many published papers.
 - 6,581 papers found between 2009-2018*
 - Good for academics, creates some confusion!
- Why is this important?
 - A few formulations are proving to have high PCE, and *relatively high reliability durability*.
 - Most formulations are terrible solar cell materials.
 - Low efficiency, unstable, degrade in light and/or typical operating temperatures, etc.
 - Problems suffered by a class of one material may not affect other materials.

Examples of PCSs using different metals



* https://doi.org/10.1016/j.egyr.2020.07.029









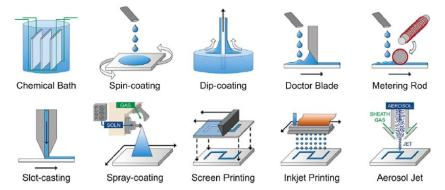




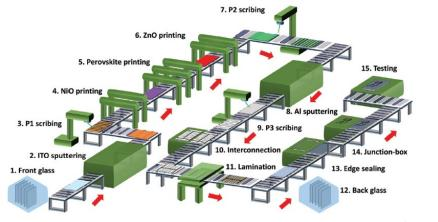


Manufacturing Method Diversity

- There are many solution processing application methods that are being investigated.
- Variety comes with benefits and challenges.
 - Variability between different perovskite PV manufacturers is far larger than for c-Si.
 - Many options for overcoming problems
 - Fewer opportunities for sharing best practices.
- Perovskite PV manufacturing footprint is relatively small compared with c-Si.
 - Glass in.... Modules out
- Perovskite PV should be much more straightforward to recycle than c-Si.



Source: Chilvery et al., 2016



Source: Song et al., 2017









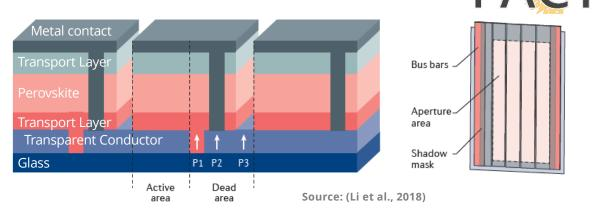






Perovskite PV Modules

- Single junction perovskite modules are made using a series of deposition, scribing, and metallization process steps.
- Some companies are working to develop tandem solutions (e.g., perovskite on c-Si, perovskite on CdTe, or perovskite on perovskite)
- DOE SETO has set performance targets for perovskite modules
 - Higher efficiency
 - Larger areas
 - Durability
 - Manufacturing scale



Configuration	Aperture Area PCE ¹	Total Module Area ²	Durability	Sample Population Requirements
Single Junction	18% PCE	>=500 cm ² with at least 4 interconnected	Pass IEC 61215 Module Quality Test (MQT) 10, 11, 13 and 21 and ISOS-L-2 at specified durations with <10% relative performance loss per test ³ 6 months continuous outdoor testing with <3% relative degradation overall and <1% degradation in the final 3-month span ⁴	>1 kW total, at least 20 modules for outdoor testing ⁵
PVSK-only Tandems	24% PCE			
Hybrid Tandems	27% PCE	cells		



1,300 cm² perovskite PV module from GCL-Nano in 2019.











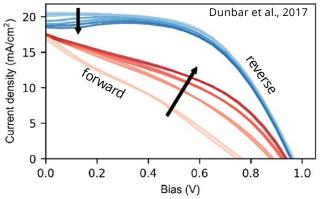




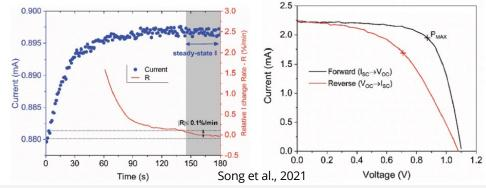
Performance Characteristics

- Much of what we "know" about performance characteristics of perovskite PV is affected by the high diversity of formulations.
 - Not all PSCs are the same and some are much more stable than others.
- Common observations
 - IV hysteresis difference between forward and reverse IV scans.
 - Scanning rate affects resulting IV curve.
 - Stable measurements currently require a continuous solar simulator and either MPPT or asymptotic IV curve (proposed by NREL) – SLOW!
- This presents a problem for manufacturers How to characterize modules in line during production?
 - Requires measurements to be made in <1 sec





IV curves from a PSC.
Arrows point to decreasing scan speed















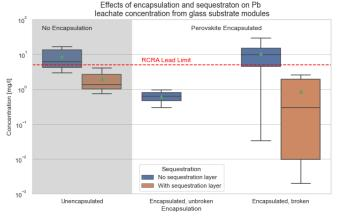




Toxicity Concerns

- Most promising perovskite formulations contain lead in a highly soluble form.
- The amount of lead in a perovskite module per watt will likely be less than or equal to that in a c-Si module (solder bonds)
- How much lead will leach out if module breaks and exposed to water?
- Researchers are investigating materials to sequester lead inside the module.
 - We reviewed 35 leaching experiments comparing the effects of encapsulation and sequestration materials.
 - All samples with sequestration materials added passed the RCRA Lead Limit (5 mg/l)





Torrence, Libby, and Stein (2022) In Review

















Comparison Between Perovskites and c-Si

	Perovskites	C-Si
Material purity	>99% - High defect tolerance?	99.999%
Estimated module cost*	\$38.69 per m ²	\$62.90 to \$79.31 per m ²
Energy payback time**	0.35 yrs (0.09 yrs with recycling!)	1.52 yrs
Electrical response	Slower response (continuous simulator)	Fast response (flash testing)
Module lifetime	Months so far	20-40 years
Factory size	Small footprint	Large manufacturing facilities (ingot, wafer, cell, module)
Contacts	Contact resistance and adhesion can be challenging. High temps can damage materials.	Robust, high temp metallization

^{*} Sofia, S.E. et al., (2020). DOI: 10.1039/C9SE00948E

^{**}Sci. Adv. 2020, DOI: 10.1126/sciadv.abb0055, Tian et al., 2021















How to Support the Commercialization?



- We need a common set of testing protocols (performance, reliability)
 - Tests should represent/reproduce relevant conditions/failures seen in the field.
 - For example: Light and elevated temperature testing appears to be important. Extended STC testing gives a false impression of reliability.
- Industry needs to demonstrate that <u>high efficiency</u>, <u>reliable</u> perovskites can be <u>scaled to larger</u> <u>sizes</u>, be made using <u>commercial manufacturing equipment</u>, and produced at a <u>rapid rate</u>.
- Support new companies with testing, manufacturing, and bankability services.
- More research on sustainability potential of perovskite PV.
 - Chen et al., 2021: Demonstration of module recycling of lead and transport materials
 - Tian et al. 2021: Life-cycle assessment of perovskite PV recycling → 72% decrease in energy payback time and GHG emissions













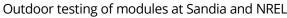


PACT: Perovskite PV Accelerator for Commercial Technologies



- Sandia is leading a multilab validation center (Team includes NREL, LANL, EPRI, Black & Veatch, and CFV Labs). https://pvpact.sandia.gov
- We are working with four universities to supply perovskite mini-modules for testing.
 - University of North Carolina, University of Toledo, University of Washington, and SLAC/Stanford University
- Version 1 of test protocols are available on the PACT website.
- Early field tests have had mixed results.
 - Some modules fail in days
 - One module has lasted for months!
 - Failures appear to be related to manufacturing issues and not failure of the perovskite absorber layer.
- PACT is actively reaching out to perovskite startup manufacturers to begin helping them develop their products for the market.



















PACT Outdoor Testing

- Commercialization of perovskite PV modules will require lots of outdoor operational data in a variety of climates.
- Initially we are testing in New Mexico and Colorado. We plan to add more climates later.
 - Validate ability to model the performance.
 - Validate accelerated testing protocols
 - Do failures from testing match failures outdoors???





2-axis tracker at Sandia



Tim Silverman at NREL











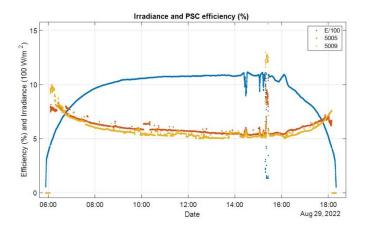






P0003 Field Testing

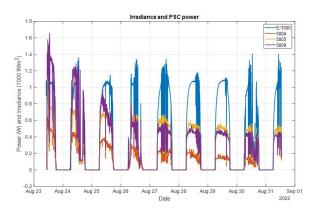
- All modules saw rapid degradation and then somewhat stabilized after three days.
- Efficiency over the day shows some interesting patterns
 - Declines from ~17% to ~6% over time.
 - Highest in morning and evening
 - Lowest in midday (likely caused by high Rs)

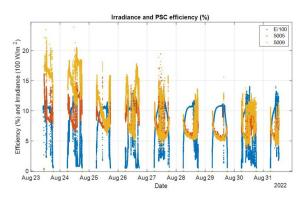






P0003 Module in Field in NM

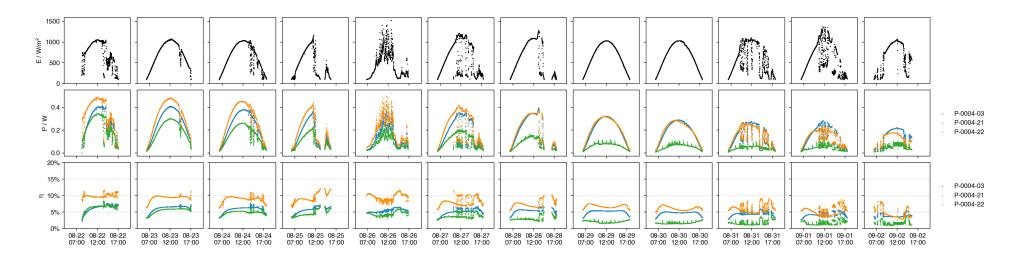




Rapidly declining performance precludes performance model characterization.




P-0004 Preliminary Field Data From Colorado




- Champion module performing at about 10%
- Modules fairly stable over the first week though low starting efficiency
- Not showing the same Rs issues we see with P-0001/P-0003

Degradation due to Cracked module









March 17 March 18 March 23

Once the module cracks, the perovskite absorber reacts readily with water to form lead iodide, which is very easy to observe (note these modules are glass-glass with no encapsulant).











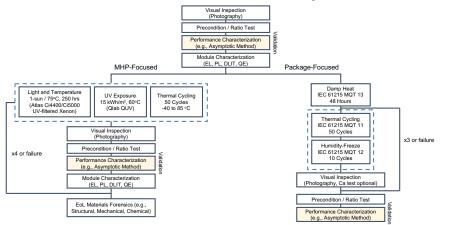




Accelerated Tests Need to be Adapted to Perovskites

- Qualification tests (e.g., IEC 61215) help to provide confidence that modules will initially survive outdoor deployment – they do not test long-term reliability.
- These tests are modified for different PV technologies (e.g., c-Si, a-Si, CdTe, CIGS, etc.)
- Tests should demonstrate realistic observed field failures.

Initial PACT Accelerated Reliability Protocol







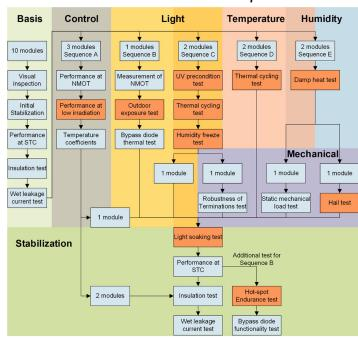








IEC 61215 Test Sequence



https://doi.org/10.1038/s43246-022-00281-z

PACT is developing test protocols for perovskites to match observed field failure modes.



Summary and Conclusions

- The ease of making perovskite solar cells and the sheer diversity of options for commercializing this technology (composition & process) distract from the few groups that are making significant progress in bringing this technology to market.
- Scale-up in size and speed of production are proving quite challenging.
- Environmental and health risks from lead need to be addressed.
 - Lead sequestration materials show promise for reducing the mobility of lead to the environment. More testing is needed including fire testing.
- More data on failure and degradation modes under realistic conditions is needed.
- PACT is an effort to help support US perovskite PV manufacturers by developing testing protocols, fielding modules, and providing bankability services.













